

# **VOLUNTEER TOOLKIT USER GUIDE**

### Caregiver

The Volunteer Toolkit is your Troop Leader's official source for delivering easy, fun troop meetings year-round! With this step-by-step guide, you can start your troop year strong and stay up to date on all things Girl Scouts for your troop!

## **TABLE OF CONTENTS**

Who Has Access | 2 Where to Find the Volunteer Toolkit | 3 Basic Navigation | 3 My Troop | 4 Year Plan | 5 Meeting Plan | 6 Resources | 7

### WHO HAS ACCESS

**NOTE:** If you hold multiple roles, you'll have a Volunteer Toolkit account for each—all under one login! Look for the gray dropdown box in the upper-left corner of your screen to navigate between accounts.

### **TROOP LEADERS AND CO-LEADERS**

Active volunteers registered for the current Girl Scout membership year in a troop leadership role. There should be at least two volunteers with access to the same troop account in the Volunteer Toolkit.

### **TROOP FINANCE VOLUNTEERS**

Active volunteers registered for the current Girl Scout membership year in a troop finance/administration role. This role will only have the ability to edit and submit the finance report found on the Finances tab. All other tabs will be read-only.

### **CAREGIVERS OF GIRL SCOUTS IN A TROOP**


Each primary caregiver has access to see their troop's Volunteer Toolkit account. They have read-only permission for the meeting schedule and agendas, plus additional resources. (Caregiver accounts can only be accessed if the troop leader has set up a year plan.)

### **CAREGIVERS OF INDIVIDUALLY REGISTERED GIRLS (JULIETTES)**

Each primary caregiver of a currently registered Girl Scout who is not part of a troop will get troop-leaderlike access with their Girl Scout(s). Access is granted through the council based on confirmation of individually registered status. If you are supporting an individually registered Girl Scout as a mentor, but are not her primary caregiver, you will have demo access in order to explore resources.

### **DEMO ACCESS**

Available for supporting volunteer and staff roles that need access to the Volunteer Toolkit for training purposes. Demo access mirrors troop functionality but does not contain individual or troop information. These users will have two demo accounts under the gray drop-down ("Troop Demo – Troop Leader" and "Demo – Parent") and can see both sides of the troop experience. Access is granted through the council based on placement in designated support roles.





The Volunteer Toolkit can be used from any computer, tablet, or smartphone with internet access. For best results, use a Toolkit-friendly browser, such as Chrome or Firefox, with a cleared cache, and visit the GSCO website (girlscoutsofcolorado.org).

In the upper-right corner of your screen, click SIGN IN to login to <u>myGS</u> using the credentials provided when you registered. Once logged in, from the My Account page, select "Volunteer Toolkit" from the left menu.

## **BASIC NAVIGATION**

The Volunteer Toolkit is divided into tabs that each have unique tools to help you plan your troop year and manage each meeting with ease. If you're on a computer, you'll see the green tabs across the top of your browser window. Mobile users will see a gray dropdown menu at the top with tabs beneath.


You'll notice three icons on almost every page of the Volunteer Toolkit:



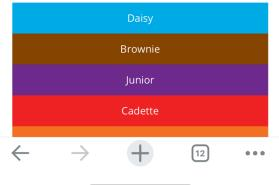
**Print** allows you to print a copy of your current screen.

**Download** allows you to download calendar appointments (from the Year Plan tab), pages, and resources.

Seek additional **help** by clicking the green question mark icon or by clicking "Take a Guided Tour."



### Resources



## **MY TROOP**

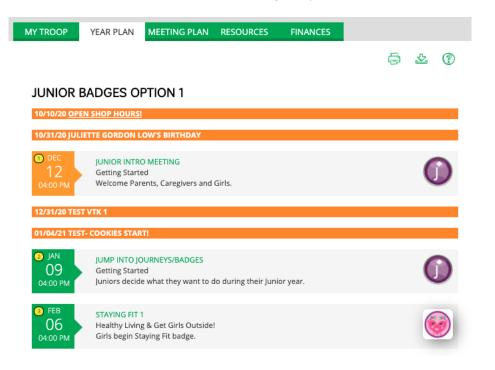
Here you will find information for your Girl Scout(s) and their achievements. Click the green arrow next to each name to expand and see everyone's personal information, including a snapshot of achievements and attendance.

From this tab, you can also see the images of any achievements she's earned, download and print a report with her achievement and attendance information, and renew membership.

						Ł
<b>—</b> A	CHIEVEMENTS F	OR ADDISON				
	Becoming Me for Girl Scout Seniors 08/02/2021	Shapes in Nature 08/06/2021	Design with Nature 08/06/2021			
TR	OOP 30078 INFC	D				
	Addison Test13Use	r VTKScenario3 Test			(555) 777-8622	
	DOB: 1/4/2007 AGE: 15 GRADE: 10	3 Fake Street Fake , AK 99997 Achievements:		Email Opt In Text Opt In Phone Opt In	<ul> <li>Photo Opt In</li> <li>Postal Opt In</li> </ul>	
		Actievements:		RENEW NOW UPDA	TE CONTACT INFO	

# YEAR PLAN

From this tab, you can see the schedule of meetings your troop leader has set up along with the badges, Journeys, and awards your Girl Scout(s) will work on during their troop year. You'll be able to click on each meeting to see more information in the Meeting Plan tab. Meetings and badges are only one part of a go-getting Girl Scout's troop year! You'll also see things like field trips, service projects, events, or cookie booth sales on your year plan as well, based on what your Troop Leader adds. Any activity that isn't a regular meeting will appear in blue and show up chronologically.



From this tab, you can also **preview requirements** of a badge, Journey, or award by clicking on its image and **view previous year plans** and important milestones from your local area.

### Milestones

You might see orange bars across your Year Plan tab in chronological order with your other meetings and activities. These are important dates, events, or updates your local Girl Scout staff want you to know about. These may also include links to additional information that relates to the date and title of the milestone.

#### **View Past Year Plans**

Each July, the Volunteer Toolkit resets and archives your year plan. However, you'll still be able to view the plan through the green "Past Years" link at the top of your Year Plan tab. Note that achievement and attendance records do not archive; **please download a copy of this information for your records.** 

## **MEETING PLAN**

Here you'll find the tools to make each badge, award, meeting, and activity a success. We've provided meeting prep information, materials lists, and even suggested scripts for many activities. From this tab, you can also find the location for a specific meeting (whether it be virtual or in person).

UIEW YEAR PL	AN		ē 😨	PRINT X What would you like to print?	<b>PRINT:</b> Quickly print a
	MEETIN OCTO	G : ECO FRIEND 1 BER 19 04:00 PM		Badge/Jward Overview     Meeting Overview     Meeting Plan     Material List	copy of the entire meeting and its resources.
Badge Steps:	and teach others how they can, too 1. Think of ways to help the of 2. Observe outdoor spaces 3. Build a safe campfire 4. Take care of wildlife 5. Practice being kind	utdoors she'll have found new ways to protect our it.	Eco Friend	<b>STEPS:</b> Quickly see the high takes to earn a specific badg how these steps connect late where you'll see subtext sho fulfills which step.	e or award. You'll see er in the activities,
PLANNING MATERIALS Meeting Overview Materials List Virtual Meeting Planning		<ul> <li>PLANNING MATERIALS: A combin and step-by-step resources show you finish what your girls will learn while badge or award (Overview), details s planning this meeting. (Meeting Over you'll do (Meeting Plan), the meeting materials you'll need (Material List) a meeting resources. (Virtual Meeting 1)</li> <li>MEETING PLAN/NER: Here you'll f</li> </ul>		ow you from start to n while earning this etails specific to g Overview), what eeting aids plus the I List) and virtual eeting Planning)	
MEETING PLAN	INER			<ul> <li>and details for reach activity, time to complete, and recomm</li> </ul>	material lists, estimated
4:00	As Girls Arrive: Snack		0:05	based on the selections your to Download or print the entire p of the printer icon.	roop leader has made.
4:05	Opening Ceremony		0:05	-	
4:10	Select an activity Take a Hike Play a Game or Sing a Song Design a Poster		0:30		

# **MEETING PLAN (CONT.)**

MEETING AIDS (8)	<b>MEETING AIDS:</b> Once expanded using the green
Sort By	<ul> <li>drop-down arrow, you'll see documents, videos, and links are the leg up you need to complete the activities</li> </ul>
Comparison     C	in each meeting! Some are geared toward the adult supporting the meeting, and some are for girls
Mind Map Sample activity material	completing the activities. You can find more information on how to use these resources in the
Notes on Nutrition     activity material	activity plan.
Evel How An Urban Farm In Philadelphia Is Transforming Lives activity material	
Evil UNICEF: World's Largest Lesson Live activity material	
#WhatDoYouCareAbout: Stories for a Sustainable Future activity material	
activity material	
Aalala Introduces the World's Largest Lesson activity material	<b>ADDITIONAL RESOURCES:</b> Take your meeting to the next level! These videos, documents, or suggested events go beyond the required steps for a badge or award, and they can help your troop take a deeper
ADDITIONAL RESOURCES	dive into the topics they're most excited about. You'll
Digital Games Adapt Badges and Journeys volunteer resource	also find links to the Girl Scout shop to purchase booklets and awards.
Your Opinion Matters! Help us improve this meeting.	<b>SURVEY:</b> Have feedback? We'd love to hear it! Share your thoughts after the meeting.

### RESOURCES

Under this tab, you'll find answers to your pressing Girl Scout questions—like where to put pins or badges on a uniform, which special awards Girl Scouts can earn, or how to lead well-loved Girl Scout traditions—along with national and local resources by topic.

From this tab you can also gain access to the Girl Scout Shop from each program level, download reference documents for all the awards a Girl Scout can earn, and explore tips for troop leaders and other roles. All user types can see this tab and interact with it in the same way.

ST FROM YOU	UR COUNCIL					8/13/18 V.M	
Daisy	Brownie	Junior	Cadette	Senior	Ambassador	Multi-level	
Junior		Shop Badge	Now! e & Award Chart		Uniform Placement Badge Explorer Badge & Journey Meeting Pl		
-	DERSHIP ur Role & Worki op Leaders - Live!	Famil Keep	ILY HUB th & Support for Yo y Tips & Volunteer Parents & Caregivo g Awesome Girls	Ор	SAFETY Internet Safety P	ledge	

### Resources

## FIRST-YEAR TROOP LEADER EXPERIENCE

The First-Year Troop Leader Experience supports new leaders with additional guidance to get them acquainted with the Volunteer Toolkit. After logging in, you'll be prompted to follow a guided path with recommended steps to simplify your onboarding process.

For caregivers: simply click "I am not a troop leader" to bypass this process.

If you'd like to see what this experience looks like, click "Take a Guided Tour" on any of the Volunteer Toolkit tabs to see the same guidance that a new leader would.